

## Mariak Measuring & Ordering Instructions

#### Selecting the Type of Mounting:

Determine whether the cellular shade is going to be installed inside the window frame or outside the window frame.

#### Inside Mount (IB):

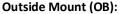
Inside mount installations are often preferred because the shades take up less space in the room.

#### Measuring the Width and the Length for Inside Mount:

For the width, measure across the top, middle, and bottom of the window opening. Using the narrowest dimension, measure to the nearest 1/8". By using the narrowest measurement the shade will operate correctly.

For the length, measure the up and down dimension on the left, center, and right side. Use the longest length measurement, measuring to the nearest 1/8''.

The factory will make any appropriate deductions. Do not make any width deductions.



Outside mount installations are mounted on the wall or on the window molding. It is best to overlap the window opening at least %" on each side when measuring for cellular shades.

#### Measuring the Width and the Length for Outside Mount:

Measure the area that the cellular shade is to cover. For cellular shades it is recommended to overlap the window opening by <u>at least</u>  $\frac{3}{4}$ " on each side for a total of 1  $\frac{1}{2}$ ". To allow for enough space for the mounting brackets and to cover the bottom of the window, the suggested overlap for a cellular shade is <u>at least</u> 3" (1  $\frac{1}{2}$ " above the window opening and 1  $\frac{1}{2}$ " below the opening). If the window opening has a sill, measure from where the top of the cellular shade will be located to the top of the window sill.

Note: When outside mount cellular shades are specified, no factory deductions are taken.

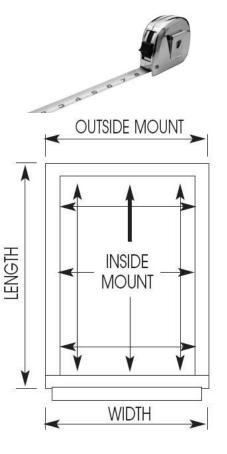


The most common error in ordering cellular shades is reversing the width and the length measurements. Always confirm that the width is the measurement that goes across from left to right and that the length is the measurement that goes from top to bottom.

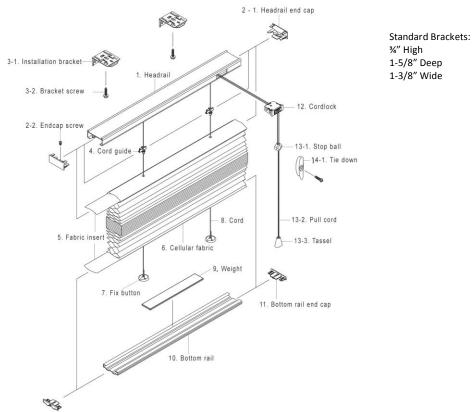
In compliance with the latest manufacturing safety guidelines Mariak Window Fashions includes with each fully-assembled product warning tags, warning labels, safety devices and cord cleats. Installers of the finished product must adhere to the safety guidelines as established by the installation instructions and by using all devices provided by the manufacturer. It is the responsibility of the installer, as well as the end consumer, to see that all safety devices are properly installed according to the manufacturers installation instructions included with each device and remain so throughout the life of the product. Mariak Window Fashions is not liable for injuries or fatal occurrences related to improper installation or maintenance of required safety devices.

All prices are in U.S. Dollars and do not include freight, duties or taxes for shipment to Alaska, Hawaii or Canada. GST and VAT are not included. Other restrictions and surcharges may apply. See Freight Policy for complete details.

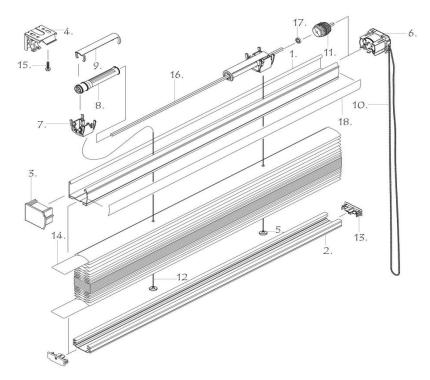
Manufacturing specifications, options, surcharges and pricing are subject to change without notice.



## Pull Cord (Cord Lock) Cellular Shade Exploded Diagram

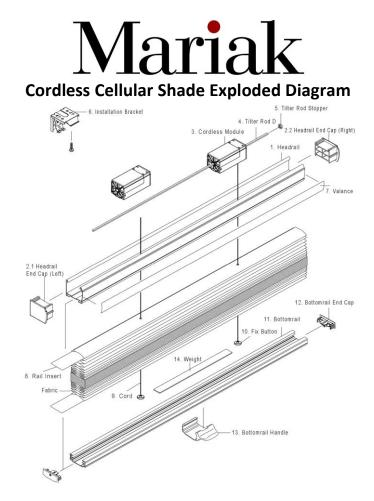


## Cord Loop Clutch Cellular Shade Exploded Diagram

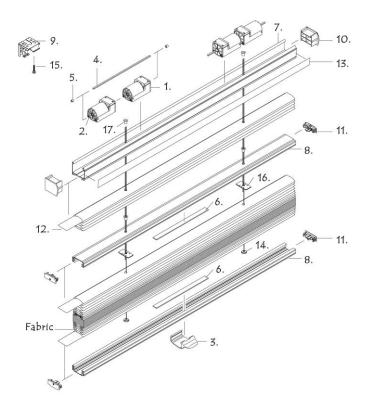


- 1. Cord Loop Headrail
- 2. Bottom Rail
- 3. Cord Loop Headrail End Cap
- 4. Installation Brackets
- 5. Fix Button
- 6. Clutch Mechanism
- 7. Tape Drum Support
- 8. Tape Drum
- 9. Tape Drum Cover
- 10. Continuous Cord Loop
- 11. Separator
- 12. 0.9mm Nylon Cord
- 13. Bottom Rail End Caps
- 14. Fabric Stiffener
- 15. Installation Screws
- 16. Tilt Rod
- 17. Tilt Rod Stopper
- 18. Aluminum Insert Valance

Cordless & Continuous Cord Loop Brackets: 1-7/8" High 1-3/4" Deep 1-5/8" Wide



## Top-Down/Bottom-Up Cordless Cellular Shade Exploded Diagram



- 1. Cordless Module
- 2. Cordless Module Housing
- 3. Bottom Rail Handle
- 4. Tilt Rod
- 5. Tilt Rod Stopper
- 6. Bottom Rail Weights
- 7. Cordless Headrail
- 8. Bottom Rail
- 9. Installation Brackets
- 10. Cordless Headrail End Caps
- 11. Bottom Rail End Caps
- 12. Fabric Stiffener
- 13. Aluminum Insert Valance
- 14. Fix Button
- 15. Installation Screws
- 16. Plastic Washer
- 17. Eyelet

## **Cellular Shade Options**

#### Standard Pull Cord Cellular Shade

This cellular shade is operated by pulling a lift cord. Using a heavy duty cord lock mechanism, the shade can be raised or lowered by simply releasing the pull cord with a slight tug at an angle. This action will the stop the shade from being raised or lowered and will lock the shade in place.

Minimum Width:8"Maximum Width:96" as 1 piece or 144" as a 2-On-1 ShadeMinimum Height:8"Maximum Height:144"

#### **Continuous Cord Loop Cellular Shade**

This cellular shade is raised or lowered by pulling a continuous cord. Cord loop shades use a heavy duty clutch operating device that makes lifting the shade a breeze. It also allows the consumer to position the shade exactly at the preferred height. This clutch feature eliminates concerns about the cord lengthening and reaching the floor as the shade is raised because the cord loop always remains the same height. Shades with this upgrade will remain level as the shade is raised and lowered.

Minimum Width:	18"
Maximum Width:	120" as 1 piece or 144" as a 2-On-1 Shade
Minimum Height:	8″
Maximum Height:	144"

#### **Top-Down Only Continuous Cord Loop Cellular Shade**


Using the continuous cord loop mechanism described above, this shade option lowers the fabric from the top of the shade. The bottom rail of the shade is stationary and fixed at the bottom of the window. This option allows light from above without forgoing privacy from below. Available with continuous cord loop controls only.


Minimum Width:18"Maximum Width:72"Minimum Height:8"Maximum Height:96"

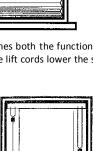
#### Top-Down/Bottom-Up Cellular Shade Standard Pull Cord


This cellular shade features the ability to both raise the shade from the bottom and lower it from the top. It combines both the functions of a standard shade and a top-down only shade. Right side lift cords will raise the shade from the bottom, while left side lift cords lower the shade from the top. Available with standard pull cord controls or cordless.


Minimum Width:	18"
Maximum Width:	72"
Minimum Height:	12"
Maximum Height:	72″

















## **Cellular Shade Options**

#### **Cordless Cellular Shade**

This cellular shade is operated by pushing up or pulling down the bottom-bar. Using an innovative, state-of-the-art cords-free lifting mechanism, the shade can be raised or lowered by grabbing a handle located at the bottom of the shade. Raising the handle up or pulling the handle down will stop the shade at any mid-window position. Top-Down / Bottom-Up Cordless & Top Down Only Cordless is available for an additional surcharge.

Standard Cordless		Top-Down/Bottom-	Up Cordless	
Minimum Width:	18"	Minimum Width:	18"	
Maximum Width:	84"	Maximum Width:	72″	
Minimum Height:	12"	Minimum Height:	12"	
Maximum Height:	84"	Maximum Height:	72″	

Top-Down Only Core	dless
Minimum Width:	18"
Maximum Width:	72"
Minimum Height:	12"
Maximum Height:	72″



#### Day/Night Cellular Shade

This cellular shade option combines two different fabrics in one shade. A room darkening fabric can be lowered from the top of the shade, while a light filtering fabric used for additional privacy can be raised from the bottom. Right side lift cords will control the day/night feature, while left side lift cords raise the entire shade. Available with standard pull cord controls only. Available with  $\frac{3}{4}$ " Single Cell fabrics only.

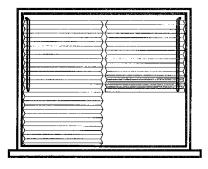
Minimum Width:	12
Maximum Width:	72
Minimum Height:	18
Maximum Height:	96

#### 2-On-1 Headrail Cellular Shade Pull Cord Shade Option

){	
	HQ
()	——————————————————————————————————————
	· · · · · · · · · · · · · · · · · · ·
<u> </u>	
	TX
	¥
{ <u>}</u>	(
()=====	
	Á I
$\longrightarrow$	
$\rightarrow$	

Minimum Width:	8″
Maximum Width:	144"
Minimum Height:	8″
Maximum Height:	144"

Continuous Cord Loop Option



Minimum Width:	18"
Maximum Width:	144'
Minimum Height:	18"
Maximum Height:	144″

Note: There will be a  $\frac{1}{2}$  light gap between the fabric shade panels.

Note: Controls for the left shade will be left and controls for the right shade will be right.

#### Fanned Angle Top and Bottom Windows

Minimum Width:	12″	
Maximum Straight Width:	72″	
Maximum Angle Width:	84"	
Minimum Height:	12″	
Maximum Height:	96″	
Note: This is a non-functioning cord lock.		
Note: Angled Top Shades have two top rails.		





-	
A statement of the second seco	
K	
Kalen Kalen	
D	
· · · · · · · · · · · · · · · · · · ·	
1 1 1 1 1 1 1 1 1 1 1 1 1 1 1 1 1 1 1 1	
5 R.	
1/	
l>	
	- Vi
) ————	
)	
D	
K	Y
	(1)
1 K	
i i i i i i i i i i i i i i i i i i i	
6	



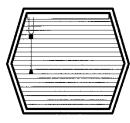
## **Cellular Shade Options**

#### Shade with Cutout

To avoid obstacles, shades may require cutouts. They are available at the bottom of the shade only. Available with both standard pull cord and continuous cord loop controls.

Note: Please allow ¼" clearance for the obstacle. The section of the shade below the obstacle will not stack when the shade is raised. There are a maximum of two cutouts per shade.

#### Additional Specialty Cellular Shade Options



#### **Hexagonal Windows**

Minimum Width:	12"
Maximum Width:	48"
Minimum Height:	12"
Maximum Height:	48"

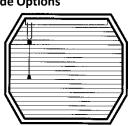


#### Arch Windows

Minimum Width: 12" Maximum Width: 84" Minimum Height: ¼" of width or 6" (use largest size) Maximum Height: ½" of width or 42" (use smallest size) Note: Stationary shade. Note: Inside or outside mount.

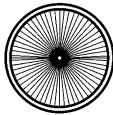
#### **Arch Over Window Shades**

Minimum Width:	12"
Maximum Width:	48"
Minimum Height:	18"
Maximum Height:	144"



#### **Octagonal Windows**

Minimum Width: 15" Maximum Width: 48" 15″ Minimum Height: Maximum Height: 48″



Minimum Diameter: 15" Maximum Diameter: 48" Indicate the width and height at the center of the shade. Note: Stationary shade for inside mount only.



**Circular Windows** 

#### Half Arch Windows

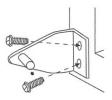
Minimum Width: 6" Maximum Width: 42" Minimum Height: ¼" of width or 6" (use largest size) ½" of width or 42" (use smallest size) Maximum Height: Note: Stationary shade. Note: Inside or outside mount.

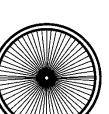
#### **Special Brackets** Hold Down Brackets:

Hold down brackets are available to secure the bottomrail in position. These brackets stop a shade from bouncing and loosely swinging if the shade is hung on a door.

#### Spacer Blocks:

Spacer blocks are available for outside mount shades. When the shade must operate around an obstruction, these spacers project the shade away from the wall to clear the obstruction. Spacer blocks may be stacked for additional projection.







#### **Battery Powered Motorized Cellular Shade**

This cellular shade is operated by a battery powered motor system. At the press of a button, shades can be raised up, exposing a room to sunlight, or lowered down, filtering light from entering a room. This unique motor system has full lift control of shades that are up to 12.5 lbs. The motor is powered by AA lithium battery packs, which can be mounted to the ceiling or installed to the wall. The battery life expectancy is 1 to 5 years (based upon 4 operations per day and the weight of the shade). Battery powered cellular shades are available with radio frequency controls. Cellular shades controlled by radio frequency may be operated as an individual unit, as sub-groups, and as an entire group. Please consult Mariak technical support with any questions you may have.

Battery Powered Cellular Shade Surcharges: Batteries are included with motors & controls.

- RF Battery Motor 12-volt..... \$ 750.00
- Radio Frequency Transmitter 1-Ch..... \$ 200.00 •
- Radio Frequency Transmitter 5-Ch..... \$ 260.00 •
- Radio Frequency Wall Switch 1-Ch..... \$470.00
- Radio Frequency Wall Switch 5-Ch..... \$ 500.00

#### Minimum Width: 27" **Approximate Size Restriction**

- Maximum Width: 96" 96" x 96" (Single Cell)
- Minimum Height: 18" 84" x 84" (Double Cell)
- 96" 72" x 72" (Blackout Cell) Maximum Height:



Transmitters Available As 1 & 5 Channel

Switches Available As 1 & 5 Channel

## **Cellular Shade Fabric Information**

Factory Deductions: Inside mount shades have a 3/8" deduction in width.

#### Headrail Dimensions:

Headrail Type	Cellular Fabric Type	Dimensions
Standard Pull Cord	All Fabrics	15%" X ¾"
Continuous Cord Loop & Cordless	All Fabrics	15⁄8″ X 1½″

#### Stack Height Chart: (Includes Headrail and Bottomrail)

Height	Total Thickness												
of Shade	9/16" Single Cell	7/16" Double Cell	3/4" Single Cell	3/4" Blackout									
12" - 18"	1¾"	2 ¾"	1 %″	5″									
19" - 30"	2 ½"	2 ¾"	1 ¾"	5 ½"									
31" – 42"	2 ¼"	3 1⁄8″	2″	6″									
43" – 54"	2 ½"	3 ℁″	2 ¼"	6 ¼"									
55" - 66"	3″	3 ¾"	2 %″	6 ½"									
67" – 78"	3 ½"	4"	2 %"	7"									
79" – 90"	3 1⁄8″	4 <b>¾</b> ″	3″	7 ℁″									
91 – 96"	4 ¼"	4 <u></u> %″	3 1⁄8″	7 %″									

Note: These are estimated measurements and may vary slightly.

#### **Cleaning Instructions:**

Shades should be dusted regularly with a soft, clean cloth, feather duster or lightly vacuumed with a soft brush attachment. To spot clean, use a cloth or sponge with mild detergent and lukewarm water. Rinse thoroughly. Complete immersion is not recommended unless shade is badly soiled. If shade is immersed in water, make certain that all hardware components are thoroughly dried immediately after rinsing. Drain any excess water from fabric and raise shade to set pleats. Lower shade until fabric is completely dry.

#### Safety Information:

To insure child safety, it is strongly recommended that each shade be installed with a cord safety cleat provided by the manufacturer.

#### Surcharges:

0	
Cutouts = \$45.00 per cutout	Battery Powered Motorized
Top-Down/Bottom-Up Standard Pull Cord= \$60.00 per shade	Cordless Options = See price
Top-Down Only = \$65.00 + Continuous Cord Loop surcharge per shade	Arches, Half Arches, & Specia
Top-Down/Bottom-Up Cordless = Cordless Surcharge based on price tables + \$60.00	0
Top-Down Only Cordless = Cordless Surcharge based on price tables +\$30.00	Two-On-One Headrail = \$20.
Day/Night = Price as the total of two separate shades	Three-On-One Headrail = \$30

Shade = Refer to Page 7 e tables ialty Shapes = \$125.00

0.00 Net (price as on overall) 30.00 Net (price as on overall)

### MARIAK CUSTOM CELLULAR SHADE COLOR LISTING

9/16" Sin	gle Cell Spunlace
3/4" Sing	le Cell Spun Lace
7/16" Do	uble Cell Spun Lace
1004	Sandy shore
1005	Dune
1006	Starfish
1007	Gingersnap
1008	Bayshore Beige
1001	Crisp White
1069	Cloud White
1002	White Rock
1070	Ancient Ivory
1003	Seashell
1009	Sienna Clay
1010	Amber
1011	Spice
1012	Сосоа
1013	Spring Leaf
1019	Cardinal
1020	Eggplant
1021	Sterling
1022	Ocean
1023	Steel Blue
1014	Mint Chip
1015	Sage Green
1016	Pale Petal
1017	Gypsy Rose
1018	Scarlet
1024	Navy
1026	Iris
1027	Purple Rain
1025	Raven Black

4001Crisp White4069Cloud White4070Ancient Ivory4003Seashell4004Sandy Shore4006Starfish4009Sienna Clay4012Cocoa4015Sage Green4020Eggplant	3/4" Singl	e Cell Blackout
4070Ancient Ivory4003Seashell4004Sandy Shore4006Starfish4009Sienna Clay4012Cocoa4015Sage Green	4001	Crisp White
4003Seashell4004Sandy Shore4006Starfish4009Sienna Clay4012Cocoa4015Sage Green	4069	Cloud White
4004Sandy Shore4006Starfish4009Sienna Clay4012Cocoa4015Sage Green	4070	Ancient Ivory
4006Starfish4009Sienna Clay4012Cocoa4015Sage Green	4003	Seashell
4009Sienna Clay4012Cocoa4015Sage Green	4004	Sandy Shore
4012Cocoa4015Sage Green	4006	Starfish
4015 Sage Green	4009	Sienna Clay
0	4012	Сосоа
4020 Eggplant	4015	Sage Green
	4020	Eggplant

9/16"	Single Cell Sheer
6001	Crisp White
6004	Sandy Shore
6006	Starfish
6012	Сосоа

9/16"	9/16" Single Cell Point Bond							
5001	Crisp White							
5002	White Rock							
5003	Seashell							
5004	Sandy Shore							
5005	Dune							

9/16"	Single Cell Crushed
7069	Cloud White
7006	Starfish
7010	Amber
7012	Сосоа
7018	Scarlet Red

**9/16" Single Cell Linen Print** 8012 Cocoa

Fire Retardant - 9/16" Single C	ell Spunlac
Light Filtering	Blac
001FRLF - Cotton	001E
070FRLP - Winter White	070F
006FRLF - Fawn	006F
008FRLF - Pongee	008F

**inlace** Blackout 001BRBO - Cotton 070FRBO - Winter White 006FRBO - Fawn 008FRBO - Pongee

1.800.562.7425 www.mariak.com

## **Cellular Shades**

## Suggested Retail Price Table #1

	Fabric				Colors				oric Wi	dth	I	Privacy	Ratin	Fabric Type		
	9/16" Singl	e Cell I	Point-E	Bond	5	5		144"				Light Filtering			Point-Bond	
	9/16" Singl	e Cell I	Linen P	rint	-	L						Light F	iltering	ξ	Point-Bond	
	***Note: Sh				incur a	15% Su	rcharge	beyon	d stand	ard 9/1	6" Singl	e Cell P	oint-Bo	nd Sha	de Prici	ng****
							0		Width		0					0
		24	30	36	42	48	54	60	66	72	84	96	108	120	132	144
	36	112	126	144	162	178	195	212	229	246	281	318	369	407	446	483
	42	120	137	155	176	195	213	232	251	271	310	350	408	450	492	534
	48	128	148	169	190	211	231	252	274	296	340	383	447	493	540	586
	54	136	158	180	204	226	250	272	297	320	368	415	486	536	588	639
	60	145	168	194	218	243	269	293	320	345	396	449	525	580	636	691
	66	153	177	206	232	259	288	312	342	369	425	481	562	623	684	742
	72	162	188	218	247	276	305	333	363	394	454	513	602	666	731	794
긙	78	169	199	230	260	293	323	354	386	418	482	545	641	710	778	846
Length	84	175	206	241	273	307	340	372	406	439	507	575	674	748	821	893
Ľ	90	184	217	252	288	324	357	393	429	464	536	608	713	792	868	945
	96	190	226	263	300	337	374	410	449	486	561	637	748	829	910	992
	102	199	236	275	314	354	392	431	471	510	590	666	780	863	947	1031
	108	206	245	286	327	369	408	450	490	532	614	696	815	902	985	1073
	114	214	255	299	341	385	427	470	513	557	643	731	855	938	1024	1114
	120	221	265	309	354	400	444	488	533	578	669	763	895	975	1064	1160
	132	236	283	333	381	431	478	527	576	624	727	828	931	1014	1107	1207
	144	250	302	355	408	461	513	565	618	674	785	895	969	1055	1152	1255
	Cord Loop	52	55	57	62	64	66	68	74	78	83	88	95	101	107	110
	Cordless	60	-	0	-	0	-	90 105 1			120			N/A		
-	Note: Shades measuring more than 96" in width are recommended as a Two-On-One Headrail shade.															

Note: Shades measuring more than 96" in width are recommended as a Two-On-One Headrail shade.

Note: Shades measuring more than 72" in width are recommended with a Continuous Cord Loop Control.

Cellular Shade Surcharge Options:	
Linen Print	15%
Cutouts	\$45.00 per cutout
Top-Down/Bottom-Up Standard Pull	\$60.00
Top-Down/Bottom-Up Cordless	\$60.00 added to Cordless Surcharge listed above.
Top-Down Only Continuous Cord Loop	\$65.00 added to Cord Loop Surcharge listed above.
Top-Down Only Cordless	\$30.00 added to Cordless Surcharge listed above.
Day/Night	Price as the total of two separate shades
Two-On-One Headrail	\$20.00 Net (price as one overall shade)
Three-On-One Headrail	\$30.00 Net (price as one overall shade)
Fanned Angled Top or Angled Bottom	\$125.00
Arches & Specialty Shapes	\$125.00
Shades less than 102" in width shipped via FedEx: \$4	1.00 per unit Net Freight Charge
Shades 102-1/8" to 125" in width shipped via FedEx:	
Shades 125-1/8" or greater in width shipped via Com	mon Carrier: \$150.00 per shipment
All prices are in U.S. Dollars and do not include freigh	nt, duties or taxes for shipment to Alaska, Hawaii or Canada. GST and
	ges may apply. See freight Policy for complete details.
Manufacturing specifications, options, surcharges an	d pricing are subject to change without notice.

## **Cellular Shades**

### Suggested Retail Price Table #2

	Fabric	Colors				Fabric Width F				Ratin	Fabric Type					
	9/16" Singl				29						Light Filtering			Spunlace		
	3/4" Single	Cell Sp	ounlace	e	2	9			144"			Light F	iltering	3	Spu	nlace
	_								Width	ו						
		24	30	36	42	48	54	60	66	72	84	96	108	120	132	144
	36	125	142	162	180	199	217	233	252	269	308	348	405	446	485	523
	42	134	152	173	197	217	239	257	279	300	343	387	451	497	541	585
	48	143	165	189	213	234	257	280	303	328	376	423	492	542	593	642
	54	151	175	202	228	253	278	303	329	357	408	461	539	595	649	705
	60	162	190	216	242	271	300	326	355	384	440	499	584	644	704	763
	66	172	200	230	259	290	321	349	381	413	475	536	628	694	758	821
	72	182	211	243	275	309	343	371	405	439	506	575	678	746	816	882
اع	78	190	221	256	292	329	363	396	434	468	540	614	716	791	865	940
Length	84	198	234	272	309	347	382	419	458	496	570	647	760	840	920	999
٦	90	206	246	285	325	364	403	439	483	524	603	683	802	887	971	1056
	96	216	256	299	341	381	423	462	505	551	634	719	844	933	1021	1109
	102	225	268	311	357	400	444	485	532	578	667	756	886	979	1061	1154
	108	233	277	324	370	415	459	505	554	603	696	790	925	1023	1104	1200
	114	244	288	336	386	434	480	528	580	631	730	828	970	1063	1149	1248
	120	252	299	351	402	453	500	551	607	659	762	866	1016	1106	1194	1297
	132	270	321	377	432	487	538	592	656	711	825	940	1056	1150	1241	1349
	144	288	343	403	462	522	577	635	708	765	890	1016	1099	1195	1292	1403
	Cord Loop	52	55	57	62	64	66	68	74	78	83	88	95	101	107	110
	Cordless	60	7	0	8	0	9	0	10	05	120 N/A					

Note: Shades measuring more than 96" in width are recommended as a Two-On-One Headrail shade. Note: Shades measuring more than 72" in width are recommended with a Continuous Cord Loop Control.

Linen Print	15%									
Cutouts	\$45.00 per cutout									
Top-Down/Bottom-Up Standard Pull	\$60.00									
Top-Down/Bottom-Up Cordless	\$60.00 added to Cordless Surcharge listed above.									
Top-Down Only Continuous Cord Loop	\$65.00 added to Cord Loop Surcharge listed above.									
Top-Down Only Cordless	\$30.00 added to Cordless Surcharge listed above.									
Day/Night	Price as the total of two separate shades									
Two-On-One Headrail	\$20.00 Net (price as one overall shade)									
Three-On-One Headrail	\$30.00 Net (price as one overall shade)									
Fanned Angled Top or Angled Bottom	\$125.00									
Arches & Specialty Shapes	\$125.00									
Shades less than 102" in width shipped via Fed	Ex: \$4.00 per unit Net Freight Charge									
Shades 102-1/8" to 125" in width shipped via F	edEx: \$75.00 per unit Net Freight Charge									
Shades 125-1/8" or greater in width shipped vi	a Common Carrier: \$150.00 per shipment									
All prices are in U.S. Dollars and do not include	freight, duties or taxes for shipment to Alaska, Hawaii or Canada. GST and									
VAT are not included. Other restrictions and surcharges may apply. See freight Policy for complete details.										
Manufacturing specifications, options, surchard	ges and pricing are subject to change without notice.									

## **Cellular Shades**

### Suggested Retail Price Table #3

	Fabric 7/16" Doub	ole Cell	Spunl	ace	Colors 29			Fat	oric Wi 144"	dth		Privacy Light F			Fabric Type Spunlace	
						Width										
		24	30	36	42	48	54	60	66	72	84	96	108	120	132	144
	36	148	168	191	214	236	256	276	298	318	364	411	479	527	572	617
	42	159	180	204	233	256	282	304	330	354	405	457	532	586	639	691
	48	169	195	223	251	277	304	331	358	387	444	500	582	640	700	759
	54	179	207	239	270	299	329	358	388	422	482	544	637	702	767	831
	60	191	224	255	285	320	354	385	420	454	520	589	689	761	830	900
	66	203	237	272	306	343	379	412	450	488	561	633	741	820	895	970
	72	216	249	286	325	366	405	438	479	518	597	679	800	881	964	1042
Ļ	78	224	262	303	345	388	429	467	513	553	638	725	845	933	1021	1109
Length	84	234	277	321	366	409	452	494	541	585	673	764	897	992	1086	1179
Ľ	90	244	291	337	384	430	476	518	570	618	712	806	947	1047	1146	1246
	96	255	303	353	402	450	500	545	596	650	748	849	996	1102	1205	1309
	102	266	317	368	422	473	524	572	628	682	788	892	1046	1156	1253	1362
	108	276	327	382	436	490	542	596	654	712	822	932	1092	1207	1303	1416
	114	289	340	398	456	513	566	623	685	745	862	978	1144	1255	1356	1473
	120	298	353	414	475	535	590	650	716	777	899	1022	1199	1306	1410	1531
	132	319	379	446	510	576	636	699	774	839	974	1109	1246	1357	1465	1593
	144	340	405	476	545	616	681	749	836	903	1050	1199	1297	1411	1525	1656
	Cord Loop	52	55	57	62	64	66	68	74	78	83	88	95	101	107	110
	Cordless 60 70					0	9	0	10	05	120			N/A		

Note: Shades measuring more than 96" in width are recommended as a Two-On-One Headrail shade.

Note: Shades measuring more than 72" in width are recommended with a Continuous Cord Loop Control.

Cellular Shade Surcharge Options:										
Linen Print	15%									
Cutouts	\$45.00 per cutout									
Top-Down/Bottom-Up Standard Pull	\$60.00									
Top-Down/Bottom-Up Cordless	\$60.00 added to Cordless Surcharge listed above.									
Top-Down Only Continuous Cord Loop	\$65.00 added to Cord Loop Surcharge listed above.									
Top-Down Only Cordless	\$30.00 added to Cordless Surcharge listed above.									
Day/Night	Price as the total of two separate shades									
Two-On-One Headrail	\$20.00 Net (price as one overall shade)									
Three-On-One Headrail	\$30.00 Net (price as one overall shade)									
Fanned Angled Top or Angled Bottom	\$125.00									
Arches & Specialty Shapes	\$125.00									
Shades less than 102" in width shipped via FedEx: \$4.	00 per unit Net Freight Charge									
Shades 102-1/8" to 125" in width shipped via FedEx:	\$75.00 per unit Net Freight Charge									
Shades 125-1/8" or greater in width shipped via Comr	non Carrier: \$150.00 per shipment									
All prices are in U.S. Dollars and do not include freight, duties or taxes for shipment to Alaska, Hawaii or Canada. GST and										
VAT are not included. Other restrictions and surcharges may apply. See freight Policy for complete details.										
Manufacturing specifications, options, surcharges and pricing are subject to change without notice.										

## **Cellular Shades**

### Suggested Retail Price Table #4

	Fabric	<u> </u>			Colors Fa			Fab	bric Width I 144"			Privacy Rating Blackout			Fabric Type Composite	
	3/4" Single	Cell B	аскои	τ									Comp	osite		
	-								Width	n						
		24	30	36	42	48	54	60	66	72	84	96	108	120	132	144
	36	175	198	225	252	278	303	326	352	375	430	486	565	622	675	728
	42	188	214	242	276	303	333	359	390	419	479	540	628	692	754	816
	48	200	230	264	297	327	359	392	423	457	524	590	687	756	827	896
	54	212	245	282	319	353	388	423	459	498	569	643	752	829	905	981
	60	225	265	302	337	378	419	455	496	536	614	695	814	898	980	1062
	66	241	279	321	361	405	448	487	531	577	663	747	875	968	1056	1144
	72	255	295	338	384	432	479	517	565	612	706	801	945	1040	1137	1230
£	78	265	309	358	407	459	507	552	606	653	753	856	998	1102	1205	1309
Length	84	277	327	379	432	483	534	584	639	691	795	902	1059	1170	1282	1391
Ľ	90	289	344	399	454	508	562	612	673	730	841	952	1117	1236	1352	1471
	96	302	358	418	475	531	590	644	705	768	883	1002	1176	1300	1422	1545
	102	314	374	434	498	558	618	675	741	804	930	1053	1234	1364	1478	1607
	108	326	386	452	515	579	640	705	772	841	971	1101	1289	1424	1538	1671
	114	341	401	470	538	606	668	736	809	879	1018	1155	1350	1481	1600	1738
	120	352	418	489	561	632	697	768	845	918	1061	1206	1415	1541	1663	1807
	132	377	448	527	603	680	750	825	914	991	1150	1309	1471	1601	1729	1880
	144	401	479	562	644	727	803	884	986	1066	1239	1415	1531	1666	1800	1955
	Cord Loop	52	55	57	62	64	66	68	74	78	83	88	95	101	107	110
	Cordless	0	80 9			90 105			120			N/A				

Note: Shades measuring more than 96" in width are recommended as a Two-On-One Headrail shade.

Note: Shades measuring more than 72" in width are recommended with a Continuous Cord Loop Control. Cellular Shade Surcharge Options:

15%									
\$45.00 per cutout									
\$60.00									
\$60.00 added to Cordless Surcharge listed above.									
\$65.00 added to Cord Loop Surcharge listed above.									
\$30.00 added to Cordless Surcharge listed above.									
Price as the total of two separate shades									
\$20.00 Net (price as one overall shade)									
\$30.00 Net (price as one overall shade)									
\$125.00									
\$125.00									
00 per unit Net Freight Charge									
\$75.00 per unit Net Freight Charge									
mon Carrier: \$150.00 per shipment									
t, duties or taxes for shipment to Alaska, Hawaii or Canada. GST									
and VAT are not included. Other restrictions and surcharges may apply. See freight Policy for complete details.									
pricing are subject to change without notice.									

## **Cellular Shades**

### Suggested Retail Price Table #5

	Fabric		_		Colors Fab								Privacy Rating			Fabric Type	
	9/16" Singl	e Cell S	Sheer		4 144" Translucent								Sheer				
								1	Width	า							
_		24	30	36	42	48	54	60	66	72	84	96	108	120	132	144	
	36	175	198	226	252	278	303	327	353	376	431	487	567	623	679	732	
	42	187	213	242	276	303	334	360	390	420	480	542	631	695	758	819	
	48	200	230	264	298	328	360	393	424	459	526	591	689	759	830	899	
	54	212	245	283	320	354	389	424	460	500	571	645	754	834	909	986	
	60	226	266	302	338	379	420	456	497	538	616	698	817	902	984	1068	
	66	241	280	322	363	405	449	488	533	579	664	750	878	972	1060	1150	
	72	255	295	340	385	433	480	518	567	615	708	804	948	1045	1142	1235	
Ę	78	266	309	358	408	460	509	554	608	656	757	860	1002	1107	1210	1315	
Length	84	277	328	380	433	485	535	586	641	693	798	906	1063	1176	1288	1398	
Ľ	90	289	344	400	455	510	564	615	676	733	844	955	1123	1241	1359	1478	
	96	302	358	419	477	533	591	647	707	771	888	1006	1181	1307	1428	1552	
	102	315	375	436	500	560	620	679	744	809	933	1057	1239	1370	1486	1616	
	108	327	387	453	517	582	642	707	775	844	975	1106	1295	1432	1545	1679	
	114	342	402	471	540	608	671	739	812	882	1021	1159	1358	1489	1608	1748	
	120	353	419	491	562	634	699	771	849	922	1066	1212	1421	1548	1672	1816	
	132	378	449	528	605	682	753	829	918	995	1155	1315	1478	1609	1737	1889	
	144	402	480	564	647	730	808	889	991	1071	1245	1421	1538	1674	1809	1965	
	Cord Loop	52	55	57	62	64	66	68	74	78	83	88	95	101	107	110	
	Cordless		0 80				90 105			120			N/A				

Note: Shades measuring more than 96" in width are recommended as a Two-On-One Headrail shade. Note: Shades measuring more than 72" in width are recommended with a Continuous Cord Loop Control. Cellular Shade Surcharge Options:

15%
\$45.00 per cutout
\$60.00
\$60.00 added to Cordless Surcharge listed above.
\$65.00 added to Cord Loop Surcharge listed above.
\$30.00 added to Cordless Surcharge listed above.
Price as the total of two separate shades
\$20.00 Net (price as one overall shade)
\$30.00 Net (price as one overall shade)
\$125.00
\$125.00
00 per unit Net Freight Charge
\$75.00 per unit Net Freight Charge
mon Carrier: \$150.00 per shipment
t, duties or taxes for shipment to Alaska, Hawaii or Canada. GST
harges may apply. See freight Policy for complete details.
pricing are subject to change without notice.

## **Cellular Shades**

### Suggested Retail Price Table #6

	Fabric	- Call	Currente		Colors Fab							Privacy Rating Light Filtering			Fabric Type Spunlace	
	9/16" Singl	e Cell (	crusne	a	5	)			144"			Light F	litering	S	Spur	niace
	-							1	Width	<b>1</b>						
		24	30	36	42	48	54	60	66	72	84	96	108	120	132	144
	36	200	227	258	289	319	347	373	403	430	493	556	647	713	776	836
	42	214	244	277	315	347	381	411	447	480	548	619	721	794	866	935
	48	228	264	302	340	375	411	448	485	525	602	676	788	868	949	1027
	54	242	280	323	364	405	445	485	527	571	653	738	863	952	1038	1127
	60	258	303	345	386	433	480	522	568	614	705	797	934	1030	1126	1220
	66	275	320	369	414	463	513	558	610	661	760	857	1004	1110	1212	1313
	72	292	336	388	439	494	548	593	647	702	810	919	1084	1193	1305	1412
ţ	78	303	353	410	466	527	581	633	694	749	864	982	1146	1265	1384	1503
Length	84	317	375	435	494	555	611	669	733	793	913	1035	1215	1343	1471	1598
Ľ	90	330	394	456	519	583	644	702	772	838	964	1092	1284	1418	1553	1689
	96	345	410	478	544	610	676	739	808	880	1013	1151	1350	1493	1633	1775
	102	360	428	498	571	639	710	776	851	924	1068	1209	1417	1567	1698	1845
	108	373	444	518	591	664	735	808	886	964	1113	1263	1479	1636	1766	1919
	114	389	460	538	618	694	768	844	927	1009	1167	1325	1551	1701	1837	1997
	120	403	478	561	643	724	799	880	971	1054	1218	1385	1625	1770	1911	2075
	132	431	513	603	691	779	861	947	1049	1137	1320	1503	1689	1839	1986	2158
	144	460	548	644	739	835	922	1016	1132	1224	1423	1625	1758	1912	2067	2245
	Cord Loop	52	55	57	62	64	66	68	74	78	83	88	95	101	107	110
	Cordless	0	80 90							120 N/A						

Note: Shades measuring more than 96" in width are recommended as a Two-On-One Headrail shade.

Note: Shades measuring more than 72" in width are recommended with a Continuous Cord Loop Control. Cellular Shade Surcharge Options:

15%
\$45.00 per cutout
\$60.00
\$60.00 added to Cordless Surcharge listed above.
\$65.00 added to Cord Loop Surcharge listed above.
\$30.00 added to Cordless Surcharge listed above.
Price as the total of two separate shades
\$20.00 Net (price as one overall shade)
\$30.00 Net (price as one overall shade)
\$125.00
\$125.00
00 per unit Net Freight Charge
\$75.00 per unit Net Freight Charge
mon Carrier: \$150.00 per shipment
t, duties or taxes for shipment to Alaska, Hawaii or Canada. GST
harges may apply. See freight Policy for complete details.
pricing are subject to change without notice.



## **Cellular Shades - Fire Retardant - Light Filtering**

### Suggested Retail Price Table #7

Fabric					Co	ors	Fal	oric Wi	dth		Privacy			Fabric Type	
9/16" Singl	e Cell L	ight Fi	ltering	FR	4	4 144			Light Filtering					Flame Retardant	
Part-Numb	er & C	olor:			0-001FI 0-006FI			PLS310-008FI PLS310-070FI			-		te LF		
	Width														
	24	30	36	42	48	54	60	66	72	84	96	108	120	132	144
36	250	283	323	360	398	433	466	504	537	616	695	810	891	970	1045
42	267	304	346	394	433	477	514	558	600	685	774	901	993	1082	1169
48	285	329	377	425	468	514	560	606	656	751	845	984	1084	1186	1284
54	302	350	404	456	506	556	606	658	714	816	922	1078	1190	1298	1409
60	323	379	431	483	541	600	652	710	768	880	997	1167	1288	1407	1525
66	344	400	460	518	579	641	697	762	826	949	1072	1255	1388	1515	1642
72	364	421	485	550	618	685	741	810	878	1011	1149	1355	1492	1631	1764
78	379	441	512	583	658	726	791	868	936	1080	1228	1432	1581	1729	1879
78 84	396	468	543	618	693	764	837	916	991	1140	1294	1519	1679	1839	1997
90	412	491	570	649	728	805	878	966	1047	1205	1365	1604	1773	1941	2112
96	431	512	597	681	762	845	924	1009	1101	1267	1438	1687	1866	2041	2218
102	450	535	622	714	799	887	970	1063	1155	1334	1511	1771	1958	2122	2307
108	466	554	647	739	830	918	1009	1107	1205	1392	1579	1850	2045	2207	2399
114	487	575	672	772	868	959	1055	1159	1261	1459	1656	1939	2126	2297	2496
120	504	597	701	803	905	999	1101	1213	1317	1523	1731	2031	2212	2388	2594
132	539	641	753	864	974	1076	1184	1311	1421	1650	1879	2112	2299	2482	2698
144	575	685	805	924	1043	1153	1269	1415	1529	1779	2031	2197	2390	2584	2806
Cord Loop	52	55	57	62	64	66	68	74	78	83	88	95	101	107	110
Cordless	60	7	0	8	0	9	0	10	05	120			N/A	•	

Note: Shades measuring more than 96" in width are recommended as a Two-On-One Headrail shade. Note: Shades measuring more than 72" in width are recommended with a Continuous Cord Loop Control.

Linen Print	15%
Cutouts	\$45.00 per cutout
Top-Down/Bottom-Up Standard Pull	\$60.00
Top-Down/Bottom-Up Cordless	\$60.00 added to Cordless Surcharge listed above.
Top-Down Only Continuous Cord Loop	\$65.00 added to Cord Loop Surcharge listed above.
Top-Down Only Cordless	\$30.00 added to Cordless Surcharge listed above.
Day/Night	Price as the total of two separate shades
Two-On-One Headrail	\$20.00 Net (price as one overall shade)
Three-On-One Headrail	\$30.00 Net (price as one overall shade)
Fanned Angled Top or Angled Bottom	\$125.00
Arches & Specialty Shapes	\$125.00
Shades less than 102" in width shipped via FedE	x: \$4.00 per unit Net Freight Charge
Shades 102-1/8" to 125" in width shipped via Fe	dEx: \$75.00 per unit Net Freight Charge
Shades 125-1/8" or greater in width shipped via	Common Carrier: \$150.00 per shipment
All prices are in U.S. Dollars and do not include f	freight, duties or taxes for shipment to Alaska, Hawaii or Canada. GST and
-	rcharges may apply. See freight Policy for complete details.
Manufacturing specifications, options, surcharg	es and pricing are subject to change without notice.



## **Cellular Shades - Fire Retardant - Black Out**

### Suggested Retail Price Table #8

	Fabric					Col	ors	Fab	oric Wi	dth	Privacy Rating				Fabric Type		
	9/16" Singl	e Cell I	Black C	Dut FR		4	1		144"		Black Out				Flame Retardant		
	Part-Numb	er & C	olor:							0-008FR-Pongee BO 0-070FR-Winter White BO							
						Width											
		24	30	36	42	48	54	60	66	72	84	96	108	120	132	144	
	36	350	396	450	504	556	606	652	704	749	860	972	1130	1244	1350	1456	
	42	375	427	483	552	606	666	718	780	837	957	1080	1255	1384	1508	1631	
	48	400	460	527	593	654	718	783	845	914	1047	1180	1373	1511	1654	1791	
	54	423	489	564	637	706	776	845	918	995	1138	1286	1504	1658	1810	196 <b>2</b>	
	60	450	529	604	674	756	837	909	991	1072	1228	1390	1627	1796	1960	2124	
	66	481	558	641	722	810	895	974	1061	1153	1325	1494	1750	1935	2112	2288	
	72	510	589	676	768	864	957	1034	1130	1224	1411	1602	1889	2080	2274	2459	
ų	78	529	618	716	814	918	1013	1103	1211	1305	1506	1712	1995	2203	2409	2617	
Length	84	554	654	758	864	966	1068	1167	1278	1382	1590	1804	2118	2340	2563	2781	
Le	90	577	687	797	907	1016	1124	1224	1346	1459	1681	1904	2234	2472	2704	2942	
	96	604	716	835	949	1061	1180	1288	1409	1536	1766	2004	2351	2600	2844	3089	
	102	627	747	868	995	1115	1236	1350	1481	1608	1860	2105	2467	2727	2956	3214	
	108	652	772	903	1030	1157	1280	1409	1544	1681	1941	2201	2578	2848	3075	3341	
	114	681	801	939	1076	1211	1336	1471	1617	1758	2035	2309	2700	2962	3200	3476	
	120	704	835	978	1122	1263	1394	1536	1689	1835	2122	2411	2829	3081	3326	3613	
	132	753	895	1053	1205	1359	1500	1650	1827	1981	2299	2617	2942	3202	3457	3759	
	144	801	957	1124	1288	1454	1606	1768	1972	2132	2478	2829	3062	3331	3599	3909	
	Cord Loop	52	55	57	62	64	66	68	74	78	83	88	95	101	107	110	
	Cordless	60	7	0	8	0	90			105 120			N/A				

Note: Shades measuring more than 96" in width are recommended as a Two-On-One Headrail shade. Note: Shades measuring more than 72" in width are recommended with a Continuous Cord Loop Control.

Cellular Shade Surcharge Options:								
Linen Print	15%							
Cutouts	\$45.00 per cutout							
Top-Down/Bottom-Up Standard Pull	\$60.00							
Top-Down/Bottom-Up Cordless	\$60.00 added to Cordless Surcharge listed above.							
Top-Down Only Continuous Cord Loop	\$65.00 added to Cord Loop Surcharge listed above.							
op-Down Only Cordless \$30.00 added to Cordless Surcharge listed above.								
Day/Night Price as the total of two separate shades								
Two-On-One Headrail	\$20.00 Net (price as one overall shade)							
Three-On-One Headrail	\$30.00 Net (price as one overall shade)							
Fanned Angled Top or Angled Bottom	\$125.00							
Arches & Specialty Shapes	\$125.00							
Shades less than 102" in width shipped via FedEx: \$4.00 per unit Net Freight Charge								
Shades 102-1/8" to 125" in width shipped via FedEx: \$75.00 per unit Net Freight Charge								
Shades 125-1/8" or greater in width shipped via Common Carrier: \$150.00 per shipment								
All prices are in U.S. Dollars and do not include freight, duties or taxes for shipment to Alaska, Hawaii or Canada. GST								
and VAT are not included. Other restrictions and surcharges may apply. See freight Policy for complete details.								
Manufacturing specifications, options, surcharges and pricing are subject to change without notice.								





575 West Manville Street, Rancho Dominguez, CA 90220

Customer Service Fax: (800) 459-6999 / International Fax: (310) 763-1749

PH: (800) 562-7425 / (310) 661-4400

### Purchase Order

#### **Cellular Shades - Custom Made**

(Use Purchase Order form "CUT-DOWN Cellular Shades" for Ready-Made Cut-Down Cordless Cellulars)

	Account #:		Company M	Name:			Contact:		Purchase C	Order #:		
	Ship To Address:						Phone:		Sidemark:			
	City:				_State:	Zip:	Fax:		Date Requ	ired:		
	EMAIL:					_ Ship Via (circle one):	FedEX	Common Carri	er	Mariak Truck	Will	l Call
Line	Sidemark	Qty	Mount <sup>1</sup>	Width	Length	Shade Type <sup>2</sup>	Cell Type <sup>3</sup>	Color <sup>4</sup>	Lift⁵	Darkening Shade	Hold Downs	Spacer Block
1												
2												
3												
4												
5												
6												
7												
8												
9												
10												

1. Mount:	(IM) - Inside Mount	3. Cell Type:	(9/16-SL) - 9/16" Single Cell Spunlace	(9/16"-FRLF) - 9/16" Fire Retardant Light		
	(OM) - Outside Mount		(3/4-SL) - 3/4" Single Cell Spunlace	Filtering		
2. Shade Type:	(PC) - Standard Pull Cord (Cord Lock Mechanism)		(7/16-SL) - 7/16" Double Cell Spunlace	(9/16"-FRBO) - 9/16" Fire Retardant Blackou		
	(CCL) - Continuous Cord Loop (Clutch Mechanism)		(9/16-PB) - 9/16" Single Cell Point-Bond			
	(CRDLSS) - Cordless		(9/16-SH) - 9/16" Single Cell Sheer			
	(MTR) - Battery Powered Motorized		(9/16-CR) - 9/16" Single Cell Crushed			
	(TDBU-PC) - Top-Down / Bottom-Up with Pull Cord Control		(9/16-LN) - 9/16" Single Cell Linen Print Point-Bond			
	(TD-CCL) - Top-Down Only with Continuous Cord Loop Control		(3/4-BO) - 3/4" Single Cell Blackout			
	(TDBU-CRDLSS) - Top-Down / Bottom-Up with Cordless Control	4. Color:				
	(TD-CRDLSS) - Top Down Only Cordless Control	5. Lift Cord Control:	(R) - Right Side Lift Cord			
	(DN-PC) - Day / Night with Pull Cord Control		(L) - Left Side Lift Cord			
	(20N1-PC) - Two on One Headrail with Pull Cord Control	6. Day / Night Color:	Specify the Blackout color # and name for the upper shade.			
	(2ON1-CCL) - Two on One Headrail with Continuous Cord Loop Control					
	(Specialty) - Specify the type of specialty shape and attach a drawing					